



Loft Ladder Lock

Replacement Instructions




Expose the lock mechanism by opening the loft ladder door. The lock is located in the end of the door, below the steps.



Remove the two screws at either end of the lock which secure it to the door.



Remove the lock mechanism from the end of the door.



Place the new lock into position and secure in place with the two screws.